

FADING STARS

The author takes a look at the final seasons of baseball's MVPs.

When we were kids in the early days of post-War baseball cards, no one I knew had any great interest in "rookie" cards. We were generally looking for the most recent card of a player, the one that showed his most recent team and current statistics.

WINS

We had to be satisfied with that bentup old 1953 Bowman of Stan Musial until a new card finally showed up for Stan at the end of 1958. Casey Stengel's '53 black & white shared the same fate while we waited for a new card of Casey.

Today, the last card of a player is generally his cheapest. As some previous SCD writers have suggested, the final card of a player should be given greater importance than it is. It has been suggested that a card be issued the year after a "star" player retires so that his

lifetime statistics can be shown in their entirety.

Willie Stargell

What about seeing the last year's statistics of the players?

Unfortunately, the last years of many players, including some Hall of Famers, are not ones that they would like us to remember. There are a few players who went out with a flourish, but we find the trend with many is to retire well past their peak years. With today's higher salaries and the interest of the fans in seeing the greats-as is demonstrated by the popular "seniors" golf tour-it is probable that this trend will continue.


Forty-seven-year-old starting pitchers, 45-year-old player/managers may continue to enjoy their last years at peak salary and popularity, if not performance.

Sports Collectors Digest



By George Vrechek

Only four MVP winners recorded a .300 or better batting average in their final season. Ted Williams heads the list with a .316 final mark. Only one pitcher, Sandy Koufax, won more than 20 games in his final season.



Dave Masterson and Timm Boyle have written a book about Baseball's Best, the MVPs. This enjoyable book includes details on each MVP since 1931 when the Baseball Writers Association of America created a permanent, officially-sanctioned award. Each MVP is illustrated along with his lifetime statistics.

What would baseball fans do without the endless supply of statistics?

Interestingly the players' final years are noticeable reminders that no one lasts forever. Hank Aaron's average goes from .301, to .268, to .234, finally finishing at .229. Homers decrease: 40, 20, 12, 10. Musial goes from .330 to .255 to retirement. Frank Robinson finishes at .224, Mays finishes at .211, McCovey at .204, and Banks at .193. And Ernie looks


so happy on his 1971 card. Mays, however, looked pretty tired on his final card as a 1973 Met.

Of all the MVPs from both leagues since 1931, only five players finished their careers by hitting above .285 in their final season. And three of those five players had their careers cut short, either by death (Munson, Clemente) or injury (Cochrane).

The noteworthy exception to declining averages in declining years is Ted Williams. In 1960, at age 42, Ted finished his final year hitting .316 in 113 games and hitting a home run in his last at bat. (Let's forget that a noted author has suggested they were grooving it for Ted that last day.)

(MVP's, Page 98)

July 18, 1986



Of all the MVPs in both leagues since 1931, only five have hit .285 or better in their last season in the majors. Ted Williams leads this group by recording a .316 average his final season. Hartnett batted an even .300 in his final season.

MVP's

(From Page 95)

Actually the .316 was a decline of sorts for the incredible Williams, representing the second-lowest average of his career. Williams, who appeared on his last Topps card in 1958, was the subject of an entire Fleer set in 1959. He also appeared in Fleer's 1960 set.

The other .300 finisher was Gabby Hartnett who batted an even .300 in 64 games for the 1941 Giants. His last "card" appearance was on the Dixie lids of 1937-38.

Another 13 MVPs hit respectable averages of between .250 and .282 in their last years. This list includes Jackie Robinson, Joe DiMaggio, Stan Musial, Johnny Bench, Yaz, and the Fox(x)es Jimmy and Nellie. However, the majority of now-retired Marks 55 percent) finished with years butting less than .250—averages about equal to that of today's \$800,000 shortstage. It is admittedly unfair to lump percele like Lou Boudreau into this catecorr, coming to bat twice as a Red Sox manager in 1952 and hitting .000, but this is a not-very-serious article about statistics and this unpaid guest writer ought to be able to use Boudreau to help make a point.

The big averages in this group go to two-time MVP Hank Greenberg at .249 and 25 homers, Boog Powell and Joe Morgan at .244, three-time MVP Roy Campanella at .242 (the year before the car accident), Elston Howard at .241 (which followed a .178 year), and lov-

(MVP's, Page 100)



Three-time MVPs Mantle and Berra had so-so final season averages. Mantle finished at .237 and Berra

MVP's

(From Page 98)

able Dick Allen at .240.

Three-time MVPs Mantle and Berra finished at .237 and .222 respectively, while still accumulating lifetime averages of .298 and .285. (Berra batted just nine times as a 1965 Met "catcher/coach" as listed on his Topps card of that year.) Stargell finished as a .233 pinch-hitter three years after his MVP year. Joe Gordon's .236 and Rizzuto's .231 weren't that far from their .268 and .273 lifetime averages. Frankie Frisch helped my story by hitting .219 in 32 at bats as a 39 year-old occasional player/mostly manager.

Orlando Cepeda hit .215 and then retired to jail for a 10-month term. Hard-luck Zoilo Versalles hit .200 or under in five of his 12 big league campaigns. His final year was no exception at .191.

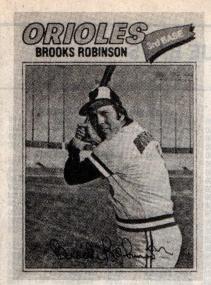
Harmon Killebrew dropped to .199 in

came in at .222. Three years after his MVP season, Stargell finished his career with a .233 average.

> his 22nd and final season. Joe Torre hit a miraculous .363 at third base as the 1971 MVP, but retired six years later with .176 in only 51 at bats.

Now comes the .159 and under clubmostly good glove men and managers who were of help to their clubs even after their hitting tapered off. Brooks Robinson made the Hall of Fame with only two .300-plus seasons out of 23. His last three years went .201, .211 and .149.

(MVP's, Page 102)



Robinson finished his career with a .149 mark.

MVP's

(From Page 100)

Dick Groat left at .156; Maury Wills at .129. Marty Marion and Lou Boudreau were managers who played little and registered .000 in their last year, as did coach Phil Cavarretta. Chuck Klein's lifetime average was .320, although as a player-coach in his final five years he hit .218, .123, .071, .100 and .143.

Pete Rose will probably retire some year after going four-for-four on Open-



The 1952 MVP, Hank Sauer, hit .067 in his final season.

ing Day to leave as a 1.000 hitter.

In 1953 I traded all my cards except one for a single card of new Cub Ralph Kiner, even though he was still pictured in a Pirate uniform. The one card I kept was that of my favorite Cub, Hank Sauer, the previous year's MVP. However, by 1959, Hank was down with the mortals, hitting .067, and his 1959 card is only worth 50 cents in Mint condition. Fortunately, I traded to get my 400 1951-53 cards back.


Even Lou Gehrig's streak of 2,130



Gehrig recorded a .143 average after playing in only eight games in his final season of 1939. His last card appearance was in the 1934 Goudey set.

consecutive games and 12 years of hitting over .300 came to an end. He could play only eight games by 1939, hitting just .143. One could imagine Gehrig retiring like Ted Williams—slowing down by only hitting .300. Gehrig practically had his own card set in 1934 with Goudey. Despite five more years in the majors, 1934 was his last card appearance. Wheaties may have signed him to an exclusive contract for cereal boxes.

(MVP's, Page 104)



MVP's

(From Page 102)

The still-active former MVPs don't look like they will vary drastically from their predecessors. Rose, Reggie, Carew, Schmidt, Baylor, Foster, Lynn, Rice, Parker and others will probably stay in the game as long as they can.

What about the MVP pitchers? There have been 16 pitchers awarded the MVP. Although they may have been effective as spot starters or relievers in their later years, only one pitcher won more than nine games in his last year. Sandy Koufax retired at the age of 30, having developed arthritis in his pitching arm. His final season record though was 27-9 with a 1.73 ERA. But Sandy doesn't look too happy about it all on



Only one MVP pitcher won more than nine games in his last season in the major leagues. Sandy Koufax finished his career with a 27-9 record and a 1.73 ERA. Newcombe won six games in his last season in the majors leagues.

his final appearance on a regular card in 1966.

The next big three in terms of final season wins are Spud Chandler (nine), Lefty Grove (seven), and Don Newcombe (six). Chandler's "rookie" card and last card were one and the same, a 1940 Playball being his lone appearance in a major set.

Carl Hubbell and inmate Denny McLain had four wins, while Bob Gibson had two. Bobby Shantz, Jim Konstanty, Bucky Walters, Dizzy Dean, Hal Newhouser and Rollie Fingers (?) had three wins among them in their final years.

The MVPs may have stayed a few seasons beyond their best years, but there is evidence that management may have waited a year or two too long to bring at least some of the stars of the past to the majors. Although their firstyear statistics also include some 10 and 20 at-bat seasons, their first year averages were impressive.

Generally their rookie cards wouldn't have been in the "sleeper" category. (Their "rookie" cards would have really been hot numbers if only they could have appeared on a "limited" distribution update, glossy or "rare and scarce" bronze extra).

The majority of them hit over .290 their first year. Ted Williams started at .327, Cochrane at .331, Gehringer at .462, DiMaggio .323, Musial .426, Berra .364, Cepeda .312, Medwick .349, McCovey .354, Klein .360, Gehrig .423, Banks .314, Cavarretta .381 etc, etc.

If I had been an MVP with, say, a .325 lifetime average I think I would have quit when my average went below .250 and then started a "seniors" league just



The four MVPs with the best final season averages are shown. Williams hit .316 in his final campaign

SUPER BOWL XX CHAMPS — CHICAGO BEARS

T-Shirts Sizes L & XL

\$10.00 each; 3 for \$28.00

SUPER BOWL PICTURE PENNANT — BEARS with final score — \$5.00 each, 3 for \$14.00, 5 for \$22.00

MVP's

(From Page 104)

for those over 40. Maybe then I could have been a .325 hitter again.

The author, George G. Vrechek, can be reached at 939 N. East Ave., Oak Park, IL 60302.

Williams	Joe Gordon	NOR W SPACE	996	Chandler	0	-	1.1
	000 0010011		200	Chandler	9	5	2.4
Clemente	Stargell		233	Grove	7	X G T	4.3
Cochrane	Rizzuto		231	Newcombe	6	9	4.4
Hartnett	Aaron		229	McClain	4	7	6.3
Munson	Frank Robinson		224	Hubbell	4	4	4.9
	Berra		222	Gibson	3	10	5.0
Respectable Finishes	Frisch		219	Shantz	2	5	3.1
Lombardi	Cepeda	R.C. De.	215	Konstanty	1	S. XON VO	4.6
Jackie Robinson	Camilli			Walters	0	Ō	4.5
Jimmy Foxx	Medwick		211	Average	4	5	4.4
Nellie Fox	Mays			Cooper	0	0	0.0
Rosen	Ken Boyer		206	Dean	0	0	0.0
Gehringer	McCovey		204	Newhouser	0	0	0.0
	anks • 1st base	S	ENA	TORS		S P	-
TWINS ernie bu		S	ENA	TORS		3	2
TWINS ernie bi		S	ENA	TORS		Sa P	
TWINS		S	ENA	TORS		Sa C	
TWINS ernie bi		S	ENA	TORS		San P	
TWINS Ernie bu		5	ENA	TORS		San P	and the second
TWINS		65	ENA	TORS		Sa C	
TWINS	anks • 1st base	3	ENA	TORS	IDE TORP		
TWINS	anks • 1st base	3	ENA	TORS			
TWINS ernie builden in the second se	anks • 1st base	3	ENA	TORS			
TWINS ernie builden in the second se	anks • 1st base	Sector Se	ENA	TORS		AR AN	
TWINS ernie bu		Jola Versalle		SHORTSTOP		RE	

DiMaggio	
Yastrzemski	
Jensen	
Musial	
Elliott	
Maris	
Bench	
F. McCormick	

Could Have Been Better

*** Retired MVPs' Averages in Their Final Season The First Five Williams The First Five Williams Cochrane 300 Hartnett 300 Munson 280 Respectable Finishes Lombardi 280 Ackie Robinson 270 Jimmy Foxx 260 Rellie Fox 260 Rosen 260 Gehringer 260	12 Stargell 16 Rizzuto 10 Aaron 10 Aaron 10 Aaron 12 Stargell 138 Frank Robinson 138 Frisch 132 Cepeda 133 Camilli 136 Medwick 137 Ken Boyer		244 .244 .242 .241 .240 .237 .236 .233 .231 .229 .224 .222 .219 .215 .212 .211	Wills Sauer Marion Cavarretta Boudreau Pitchers Koufax Chandler Grove Newcombe McClain Hubbell Gibson Shantz Konstanty Walters Average	Wins 27 9 7 6 4 4 3 2 1 0		
in Their Final Season The First Five Williams	Morgan Campanella Elston Howard Dick Allen Mantle Mantle 16 Joe Gordon 12 Stargell 10 Aaron Berra Frisch 32 Cepeda 33 Medwick 34 35 Ken Boyer		.244 .242 .241 .240 .237 .236 .233 .231 .229 .224 .222 .219 .215 .212 .211	Marion Cavarretta Boudreau Pitchers Koufax Chandler Grove Newcombe McClain Hubbell Gibson Shantz Konstanty Walters	Wins 27 9 7 6 4 4 3 2 1 0	Losses 9 5 7 9 7 4 10 5 1	
in Their Final Season The First Five Williams	Campanella Elston Howard Dick Allen Mantle Gogo Gordon Stargell Rizzuto Rizzuto Aaron Berra Frisch Cepeda Cepeda Camilli Medwick Mays Ken Boyer		.242 .241 .240 .237 .236 .233 .231 .229 .224 .222 .219 .215 .212 .211	Cavarretta Boudreau Pitchers Koufax Chandler Grove Newcombe McClain Hubbell Gibson Shantz Konstanty Walters	Wins 27 9 7 6 4 4 3 2 1 0	Losses 9 5 7 9 7 4 10 5 1	
in Their Final Season The First Five Williams	Elston Howard Dick Allen Mantle Gogo Gordon Stargell Rizzuto Aaron Frank Robinson Berra Frisch Cepeda Cepeda Camilli Medwick Mays Ken Boyer		.241 .240 .237 .236 .233 .231 .229 .224 .222 .219 .215 .212 .211	Boudreau Pitchers Koufax Chandler Grove Newcombe McClain Hubbell Gibson Shantz Konstanty Walters	Wins 27 9 7 6 4 4 3 2 1 0	Losses 9 5 7 9 7 4 10 5 1	00 ER. 1.7 2.4 4.3 4.4 6.3 4.9 5.0 3.1 4.6
The First Five Williams .310 Clemente .311 Cochrane .300 Hartnett .300 Munson .283 Respectable Finishes	Dick Allen Mantle Joe Gordon Stargell Rizzuto Aaron Frank Robinson Berra Frisch Cepeda Cepeda Samuel Medwick Mays Ken Boyer		.240 .237 .236 .233 .231 .229 .224 .222 .219 .215 .212 .211	Pitchers Koufax Chandler Grove Newcombe McClain Hubbell Gibson Shantz Konstanty Walters	Wins 27 9 7 6 4 4 3 2 1 0	Losses 9 5 7 9 7 4 10 5 1	ER. 1.7 2.4 4.3 4.4 6.3 4.9 5.0 3.1 4.6
Williams	Mantle 16 Joe Gordon 12 Stargell 12 Stargell 16 Rizzuto 17 Rizzuto 18 Frank Robinson 18 Frank Robinson 18 Frisch 19 Cepeda 10 Camilli 10 Medwick 10 Mays 10 Ken Boyer		.237 .236 .233 .231 .229 .224 .222 .219 .215 .212 .211	Koufax Chandler Grove Newcombe McClain Hubbell Gibson Shantz Konstanty Walters	27 9 7 6 4 4 3 2 1 0	9 5 7 9 7 4 10 5 1	1.7 2.4 4.3 4.4 6.3 4.9 5.0 3.1 4.6
Williams	16 Joe Gordon		.236 .233 .231 .229 .224 .222 .219 .215 .212 .211	Chandler Grove Newcombe McClain Hubbell Gibson Shantz Konstanty Walters	9 7 6 4 4 3 2 1 0	5 7 9 7 4 10 5 1	2.4 4.3 4.4 6.3 4.9 5.0 3.1 4.6
Clemente .31: Cochrane .300 Hartnett .300 Munson .283 Respectable Finishes .283 Lombardi .283 Jackie Robinson .271 Jimmy Foxx .266 Nellie Fox .266 Rosen .267 Gehringer .267	12 Stargell 06 Rizzuto 00 Aaron 010 Aaron 028 Frank Robinson 038 Frank Robinson 04 Berra 05 Cepeda 05 Camilli 05 Medwick 05 Ken Boyer		.233 .231 .229 .224 .222 .219 .215 .212 .211	Grove Newcombe McClain Hubbell Gibson Shantz Konstanty Walters	7 6 4 4 3 2 1 0	7 9 7 4 10 5 1	4.3 4.4 6.3 4.9 5.0 3.1 4.6
Cochrane .300 Hartnett .300 Munson .283 Respectable Finishes .283 Lombardi .283 Jackie Robinson .271 Jimmy Foxx .263 Nellie Fox .263 Rosen .265 Gehringer .265	06 Rizzuto 00 Aaron 38 Frank Robinson 38 Frank Robinson 38 Frank Robinson 39 Cepeda 32 Cepeda 33 Camilli 36 Medwick 37 Ken Boyer		.231 .229 .224 .222 .219 .215 .212 .211	Newcombe McClain Hubbell Gibson Shantz Konstanty Walters	6 4 4 3 2 1 0	9 7 4 10 5 1	4.4 6.3 4.9 5.0 3.1 4.6
Hartnett	00 Aaron 38 Frank Robinson 38 Frank Robinson 38 Frisch 32 Cepeda 33 Camilli 36 Medwick 37 Ken Boyer		.229 .224 .222 .219 .215 .212 .211	McClain Hubbell Gibson Shantz Konstanty Walters	4 4 3 2 1 0	7 4 10 5 1	6.3 4.9 5.0 3.1 4.6
Munson	 Frank Robinson Berra Frisch Cepeda Camilli Medwick Mays Ken Boyer 		.224 .222 .219 .215 .212 .211	Hubbell Gibson Shantz Konstanty Walters	4 3 2 1 0	4 10 5 1	4.9 5.0 3.1 4.6
Respectable Finishes Lombardi .283 Jackie Robinson .271 Jimmy Foxx .263 Nellie Fox .263 Rosen .267 Gehringer .267	Berra Frisch 32 Cepeda 75 Camilli 38 Medwick 38 Medwick 38 Mays 37 Ken Boyer		.222 .219 .215 .212 .211	Gibson Shantz Konstanty Walters	3 2 1 0	10 5 1	5.0 3.1 4.6
Lombardi	Frisch 32 Cepeda 35 Camilli 36 Medwick 38 Mays 37 Ken Boyer		.219 .215 .212 .211	Shantz Konstanty Walters	2 1 0	5 1	3.1 4.6
Lombardi	32 Cepeda 75 Camilli 88 Medwick 88 Mays 87 Ken Boyer		.215 .212 .211	Konstanty Walters	1	5 1	3.1 4.6
Jackie Robinson	75 Camilli 38 Medwick 38 Mays 37 Ken Boyer		.212 .211	Walters	Ō	1	4.6
Jimmy Foxx	Medwick		.211		•		1000
Nellie Fox .260 Rosen .26' Gehringer .26'	Mays			Average			4.5
Rosen	57 Ken Boyer		911		4	5	4.4
Gehringer26'			.411	Cooper	0	0	0.0
Orders over \$20.00	7 McCovey		.206	Dean	0	0	0.0
Orders over \$20.00		and the second second	204	Newhouser	0	0	0.0
ernie t	banks • Ist base	C. S.	SENA	TORS	JOE TOP	ARE	

while Clemente hit .312 in his final season of 1972 before being killed in a plane crash.

Torre			176
Groat			156
Brooks Robi Klein			
Gehrig			
Wills	•••••••	••••••••••••••••••••••••	143
Sauer	••••••	•••••••	129
Marion			
Cavarretta			
Boudreau			
Pitchers	Wins	Losses	ERA
Koufax	27	9	1.73
Chandler	9	5	2.46
Grove	7	207	4.37
Newcombe	6	0	1 10

This article was published in Sports Collectors Digest on July 18, 1986, and is reprinted here on the OBC Library page with the consent of SCD. It was Vrechek's first published hobby article. Vrechek can be contacted at vrechek@ameritech.net.